

Post Office Box 3238 Little Rock, Arkansas 72203-3238

> Phone: (501) 683-2000 Fax: (501) 683-1878 http://myarkansaslottery.com

April 11, 2014

The Honorable Mike Beebe Governor of Arkansas State Capitol Little Rock, AR 72201

RE: Monthly Disclosure Reports

Dear Governor Beebe:

On behalf of our agency and the Commissioners of the Arkansas Lottery Commission, please accept the attached monthly disclosure reports pursuant to §§ 23-115-206 and 23-115-302 for the month of March 2014. The report contains the following information:

- 1. Contracts Awarded
- 2. Debt Set-Off Collections
- 3. Retailer Losses
- 4. Breakdown of Lottery Sales per County
- 5. Total Number of Retailers
- 6. Total Lottery Revenue
- 7. Prize Disbursements
- 8. Operating Expenses
- 9. Net Assets
- 10. Administrative Expenses
- 11. Unclaimed Prize Report
- 12. Arkansas Lottery Commission Minority- and Female-owned Business Report
- 13. Arkansas Lottery Commission Vendor Minority- and Female-owned Business Report
- 14. Arkansas Lottery Commission Demographics
- 15. Internal Auditor Report
- 16. Instant Ticket Games Released

Please call me if you have any questions or need additional information.

Respectfully submitted,

Bishop Woosle

Director

Enclosures

cc: Dr. George Hammons, Chairman, Arkansas Lottery Commission



Post Office Box 3238 Little Rock, Arkansas 72203-3238

> Phone: (501) 683-2000 Fax: (501) 683-1878 http://myarkansaslottery.com

April 11, 2014

The Honorable Robert Thompson, Co-Chair The Honorable Mark Perry, Co-Chair Arkansas Lottery Commission Legislative Oversight Committee One Capitol Mall, Room R-501 Little Rock, AR 72201

RE: Monthly Disclosure Reports

Gentlemen:

On behalf of our agency and the Commissioners of the Arkansas Lottery Commission, please accept the attached monthly disclosure reports pursuant to §§ 23-115-206 and 23-115-302 for the month of March 2014. The report contains the following information:

- 1. Contracts Awarded
- 2. Debt Set-Off Collections
- 3. Retailer Losses
- 4. Breakdown of Lottery Sales per County
- 5. Total Number of Retailers
- 6. Total Lottery Revenue
- 7. Prize Disbursements
- 8. Operating Expenses
- 9. Net Assets
- 10. Administrative Expenses
- 11. Unclaimed Prize Report
- 12. Arkansas Lottery Commission Minority- and Female-owned Business Report
- 13. Arkansas Lottery Commission Vendor Minority- and Female-owned Business Report
- 14. Arkansas Lottery Commission Demographics
- 15. Internal Auditor Report
- 16. Instant Ticket Games Released

Please call me if you have any questions or need additional information.

Respectfully submitted,

Bishop Woosley

Director

Enclosures

cc:

Dr. George Hammons, Chairman, Arkansas Lottery Commission

Arkansas Lottery Commission Term Contracts for Goods and Services March 1 through March 31, 2014

On March 1, 2014, the Arkansas Lottery Commission ("ALC") executed a Telecom Administration and Expense Management agreement with INSIGHT. This agreement covers the period March 1, 2014, through March 1, 2015 for an annual cost of \$1,350.00. Through this agreement INSIGHT reduces ALC's annual telecommunication expenses and reduces the time ALC staff must work with telecommunication service providers.

Arkansas Lottery Commission Debt Set-Off / Retailer Losses March 2014

1. Debt Set-Off:

a.	Department of Finance and Administration	\$ 43 <i>,</i> 775.46
b.	Office of Child Support Enforcement - Child Support	\$ 9,799.62
	Total Debt Set-Off:	\$ 53,575.08

2. Retailer losses for period March 1 through March 31, 2014: None.

ARKANSAS LOTTERY COMMISSION RETAIL SALES BY COUNTY March 1 through March 31, 2014

	ARKANSAS			DECADES OF		INSTANT		NATURAL		TOTAL SALES
ARKANSAS	50/50	CASH 3	CASH 4	DOLLARS	FAST PLAY	SETTLEMENTS	MEGA MILLIONS	STATE JACKPOT	POWERBALL	FOR COUNTY
	\$55.00	\$6,348.50	\$6,845.00	\$1,866.00	\$23,252.00	\$559,627.00	\$24,330.00	\$21,053.00	\$20,979.00	\$664,355.50
ASHLEY	\$45.00	\$8,744.00	\$10,152.00	\$1,346.00	\$9,804.00	\$127,385.00	\$13,144.00	\$3,528.00	\$13,311.00	\$187,459.00
BAXTER	\$145.00	\$2,489.50	\$1,272.00	\$3,570.00	\$12,132.00	\$362,702.00	\$32,843.00	\$22,061.00	\$30,317.00	\$467,531.50
BENTON	\$390.00	\$3,354.00	\$1,996.50	\$8,526.00	\$27,596.00	\$898,175.00	\$150,807.00	\$32,023.00	\$108,168.00	\$1,231,035.50
BOONE	\$70.00	\$1,995.00	\$1,641.00	\$1,222.00	\$9,222.00	\$390,073.00	\$25,932.00	\$9,638.00	\$23,983.00	\$463,776.00
BRADLEY	\$15.00	\$1,203.50	\$1,035.00	\$616.00	\$4,154.00	\$159,300.00	\$6,174.00	\$3,536.00	\$5,980.00	\$182,013.50
CALHOUN	\$0.00	\$1,494.00	\$802.50	\$398.00	\$1,273.00	\$52,500.00	\$2,338.00	\$1,410.00	\$1,864.00	\$62,079.50
CARROLL	\$80.00	\$2,130.50	\$2,038.50	\$1,514.00	\$10,526.00	\$230,373.00	\$19,455.00	\$5,963.00	\$15,237.00	\$287,317.00
CHICOT	\$105.00	\$7,924.50	\$5,397.00	\$2,506.00	\$1,465.00	\$176,790.00	\$42,852.00	\$9,825.00	\$43,757.00	\$290,621.50
CLARK	\$150.00	\$3,443.50	\$1,611.50	\$1,454.00	\$11,586.00	\$352,514.00	\$19,649.00	\$8,276.00	\$17,929.00	\$416,613.00
CLAY	\$25.00	\$220.50	\$89.00	\$452.00	\$2,156.00	\$95,638.00	\$4,452.00	\$1,886.00	\$4,650.00	\$109,568.50
CLEBURNE	\$50.00	\$1,013.50	\$782.00	\$2,730.00	\$8,885.00	\$281,484.00	\$25,611.00	\$17,711.00	\$22,648.00	\$360,914.50
CLEVELAND	\$5.00	\$308.00	\$406.50	\$164.00	\$2,283.00	\$43,800.00	\$3,084.00	\$1,093.00	\$2,794.00	\$53,937.50
COLUMBIA	\$25.00	\$10,033.00	\$9,246.00	\$1,446.00	\$33,650.00	\$282,042.00	\$11,762.00	\$6,353.00	\$10,958.00	\$365,515.00
CONWAY	\$50.00	\$5,715.50	\$4,122.50	\$2,040.00	\$8,219.00	\$508,100.00	\$25,996.00	\$23,786.00	\$21,924.00	\$599,953.00
CRAIGHEAD	\$390.00	\$9,478.50	\$4,986.50	\$4,440.00	\$36,653.00	\$1,241,289.00	\$81,896.00	\$30,654.00	\$61,026.00	\$1,470,813.00
CRAWFORD	\$65.00	\$1,898.00	\$719.00	\$2,774.00	\$5,544.00	\$364,368.00	\$45,440.00	\$21,931.00	\$37,293.00	\$480,032.00
CRITTENDEN	\$190.00	\$16,616.00	\$14,799.50	\$4,028.00	\$10,723.00	\$549,338.00	\$69,261.00	\$16,975.00	\$56,211.00	\$738,141.50
CROSS	\$45.00	\$2,328.00	\$1,999.00	\$632.00	\$10,053.00	\$232,551.00	\$13,716.00	\$6,399.00	\$9,943.00	\$277,666.00
DALLAS	\$15.00	\$2,896.00	\$812.00	\$600.00	\$7,898.00	\$162,422.00	\$7,345.00	\$4,247.00	\$6,807.00	\$193,042.00
DESHA	\$40.00	\$2,064.00	\$915.00	\$762.00	\$8,905.00	\$171,600.00	\$11,478.00	\$7,312.00	\$11,530.00	\$214,606.00
DREW	\$40.00	\$954.00	\$706.50	\$1,542.00	\$2,402.00	\$227,271.00	\$13,861.00	\$7,825.00	\$14,298.00	\$268,899.50
FAULKNER	\$375.00	\$9,395.50	\$5,287.00	\$7,198.00	\$20,392.00	\$1,200,552.00	\$94,524.00	\$48,876.00	\$78,086.00	\$1,464,685.50
FRANKLIN	\$60.00	\$602.00	\$78.00	\$964.00	\$4,735.00	\$144,790.00	\$16,201.00	\$5,937.00	\$12,255.00	\$185,622.00
FULTON	\$5.00	\$338.00	\$124.00	\$362.00	\$698.00	\$52,667.00	\$5,109.00	\$1,389.00	\$4,218.00	\$64,910.00
GARLAND	\$265.00	\$7,467.00	\$8,087.00	\$10,556.00	\$45,831.00	\$939,107.00	\$109,186.00	\$76,154.00	\$95,887.00	\$1,292,540.00
GRANT	\$35.00	\$325.00	\$160.00	\$884.00	\$4,319.00	\$140,880.00	\$11,564.00	\$7,537.00	\$10,935.00	\$176,639.00
GREENE	\$100.00	\$1,072.00	\$752.50	\$1,730.00	\$10,682.00	\$598,264.00	\$32,347.00	\$11,680.00	\$26,421.00	\$683,048.50
HEMPSTEAD	\$75.00	\$25,743.00	\$8,886.50	\$1,018.00	\$4,188.00	\$385,799.00	\$16,172.00	\$5,505.00	\$12,804.00	\$460,190.50
HOT SPRING	\$135.00	\$2,557.00	\$997.50	\$1,960.00	\$9,727.00	\$382,929.00	\$23,076.00	\$14,434.00	\$21,367.00	\$457,182.50

ARKANSAS LOTTERY COMMISSION RETAIL SALES BY COUNTY March 1 through March 31, 2014

	ARKANSAS		2201.4	DECADES OF		INSTANT		NATURAL STATE		TOTAL SALES
HOWARD	50/50 \$40.00	CASH 3 \$20,333.50	\$7,326.00	\$822.00	\$7,978.00	\$210,557.00	\$12,321.00	JACKPOT \$4,776.00	POWERBALL \$8.824.00	FOR COUNTY \$272,977.50
	,				. ,	· ,		. ,	1 - 7	·
INDEPENDENCE	\$110.00	\$3,962.50	\$755.50	\$2,636.00	\$28,290.00	\$688,579.00	\$30,674.00	\$20,787.00	\$26,359.00	\$802,153.00
IZARD	\$20.00	\$205.00	\$167.50	\$620.00	\$9,590.00	\$74,780.00	\$6,765.00	\$3,398.00	\$5,909.00	\$101,454.50
JACKSON	\$40.00	\$7,289.00	\$4,445.50	\$1,832.00	\$6,827.00	\$318,860.00	\$16,267.00	\$13,398.00	\$14,196.00	\$383,154.50
JEFFERSON	\$225.00	\$35,284.00	\$25,175.00	\$8,328.00	\$64,397.00	\$1,640,100.00	\$81,624.00	\$63,005.00	\$73,203.00	\$1,991,341.00
JOHNSON	\$120.00	\$588.50	\$525.50	\$1,124.00	\$7,456.00	\$211,002.00	\$17,578.00	\$8,332.00	\$15,500.00	\$262,226.00
LAFAYETTE	\$10.00	\$3,872.00	\$2,117.00	\$430.00	\$2,475.00	\$83,100.00	\$3,469.00	\$1,654.00	\$3,767.00	\$100,894.00
LAWRENCE	\$30.00	\$1,051.00	\$232.00	\$708.00	\$3,297.00	\$235,200.00	\$9,495.00	\$3,330.00	\$7,093.00	\$260,436.00
LEE	\$15.00	\$2,319.50	\$1,964.00	\$268.00	\$899.00	\$88,175.00	\$5,196.00	\$1,090.00	\$3,342.00	\$103,268.50
LINCOLN	\$10.00	\$619.50	\$223.00	\$428.00	\$2,250.00	\$111,300.00	\$6,098.00	\$5,380.00	\$5,653.00	\$131,961.50
LITTLE RIVER	\$20.00	\$3,962.50	\$3,000.00	\$638.00	\$3,647.00	\$117,808.00	\$6,869.00	\$1,990.00	\$4,683.00	\$142,617.50
LOGAN	\$70.00	\$688.50	\$128.50	\$1,296.00	\$5,060.00	\$223,935.00	\$14,677.00	\$6,146.00	\$14,738.00	\$266,739.00
LONOKE	\$175.00	\$10,386.00	\$10,923.00	\$5,746.00	\$36,661.00	\$1,095,961.00	\$73,837.00	\$40,177.00	\$62,488.00	\$1,336,354.00
MADISON	\$25.00	\$119.00	\$9.00	\$336.00	\$2,022.00	\$66,194.00	\$7,125.00	\$1,392.00	\$7,146.00	\$84,368.00
MARION	\$20.00	\$1,554.00	\$360.50	\$1,826.00	\$3,543.00	\$130,993.00	\$10,442.00	\$6,673.00	\$11,127.00	\$166,538.50
MILLER	\$80.00	\$23,302.00	\$9,019.50	\$1,616.00	\$9,768.00	\$480,691.00	\$27,571.00	\$8,442.00	\$20,100.00	\$580,589.50
MISSISSIPPI	\$295.00	\$41,372.50	\$16,594.50	\$1,620.00	\$6,882.00	\$547,551.00	\$35,935.00	\$8,015.00	\$25,673.00	\$683,938.00
MONROE	\$5.00	\$2,277.50	\$922.50	\$392.00	\$2,591.00	\$150,877.00	\$11,511.00	\$4,669.00	\$10,380.00	\$183,625.00
MONTGOMERY	\$0.00	\$13.50	\$3.50	\$322.00	\$6,461.00	\$37,351.00	\$3,923.00	\$1,457.00	\$3,665.00	\$53,196.00
NEVADA	\$45.00	\$4,404.00	\$983.00	\$1,112.00	\$11,144.00	\$267,313.00	\$9,340.00	\$3,878.00	\$6,371.00	\$304,590.00
NEWTON	\$15.00	\$80.00	\$31.00	\$196.00	\$3,643.00	\$66,587.00	\$2,946.00	\$1,983.00	\$2,932.00	\$78,413.00
OUACHITA	\$55.00	\$12,252.00	\$7,245.00	\$1,832.00	\$17,415.00	\$592,500.00	\$23,751.00	\$13,723.00	\$18,662.00	\$687,435.00
PERRY	\$5.00	\$736.00	\$465.50	\$456.00	\$1,220.00	\$89,400.00	\$7,499.00	\$3,976.00	\$6,995.00	\$110,752.50
PHILLIPS	\$70.00	\$6,707.00	\$3,910.50	\$1,234.00	\$4,339.00	\$226,800.00	\$29,200.00	\$4,221.00	\$26,020.00	\$302,501.50
PIKE	\$10.00	\$407.50	\$113.00	\$596.00	\$4,575.00	\$98,549.00	\$7,160.00	\$5,005.00	\$7,266.00	\$123,681.50
POINSETT	\$70.00	\$5,609.50	\$1,503.00	\$950.00	\$12,494.00	\$448,808.00	\$24,951.00	\$13,591.00	\$19,072.00	\$527,048.50
POLK	\$30.00	\$417.50	\$117.50	\$948.00	\$2,224.00	\$127,788.00	\$13,246.00	\$4,046.00	\$12,546.00	\$161,363.00
POPE	\$145.00	\$5,660.50	\$2,732.00	\$4,492.00	\$10,694.00	\$821,774.00	\$60,513.00	\$30,496.00	\$46,139.00	\$982,645.50
PRAIRIE	\$100.00	\$2,391.50	\$1,130.00	\$546.00	\$3,925.00	\$225,789.00	\$9,103.00	\$3,835.00	\$7,259.00	\$254,078.50
PULASKI	\$1,310.00	\$107,186.00	\$66,987.00	\$40,250.00	\$199,269.00	\$6,203,525.00	\$483,617.00	\$282,253.00	\$370,573.00	\$7,754,970.00
RANDOLPH	\$35.00	\$50.50	\$23.50	\$962.00	\$2,792.00	\$159,035.00	\$9,545.00	\$2,996.00	\$7,538.00	\$182,977.00

ARKANSAS LOTTERY COMMISSION RETAIL SALES BY COUNTY March 1 through March 31, 2014

COUNTY	ARKANSAS 50/50	CASH 3	CASH 4	DECADES OF DOLLARS	FAST PLAY	INSTANT SETTLEMENTS	MEGA MILLIONS	NATURAL STATE JACKPOT	POWERBALL	TOTAL SALES FOR COUNTY
SAINT FRANCIS	\$20.00	\$9,270.00	\$6,475.50	\$888.00	\$4,240.00	\$271,945.00	\$19,962.00	\$6,470.00	\$16,210.00	\$335,480.50
SALINE	\$275.00	\$8,235.50	\$3,650.50	\$8,282.00	\$27,208.00	\$1,157,758.00	\$99,207.00	\$60,077.00	\$81,942.00	\$1,446,635.00
SCOTT	\$35.00	\$320.50	\$63.00	\$308.00	\$3,254.00	\$95,901.00	\$7,132.00	\$2,466.00	\$6,601.00	\$116,080.50
SEARCY	\$5.00	\$500.00	\$442.50	\$408.00	\$484.00	\$89,769.00	\$5,031.00	\$2,549.00	\$4,630.00	\$103,818.50
SEBASTIAN	\$425.00	\$18,474.00	\$6,854.50	\$7,444.00	\$16,727.00	\$804,884.00	\$114,348.00	\$45,321.00	\$89,911.00	\$1,104,388.50
SEVIER	\$20.00	\$2,472.50	\$628.00	\$450.00	\$1,883.00	\$124,354.00	\$10,637.00	\$3,141.00	\$7,784.00	\$151,369.50
SHARP	\$65.00	\$656.50	\$253.00	\$1,062.00	\$18,849.00	\$184,910.00	\$12,363.00	\$5,638.00	\$12,433.00	\$236,229.50
STONE	\$60.00	\$989.50	\$302.50	\$698.00	\$4,662.00	\$89,700.00	\$6,948.00	\$4,040.00	\$6,347.00	\$113,747.00
UNION	\$135.00	\$41,276.50	\$23,249.50	\$2,458.00	\$15,953.00	\$809,332.00	\$37,137.00	\$10,629.00	\$33,639.00	\$973,809.00
VAN BUREN	\$30.00	\$1,225.00	\$304.00	\$1,156.00	\$5,296.00	\$155,400.00	\$16,530.00	\$6,124.00	\$12,045.00	\$198,110.00
WASHINGTON	\$545.00	\$15,676.00	\$5,790.50	\$10,150.00	\$44,735.00	\$1,390,887.00	\$168,438.00	\$49,574.00	\$122,469.00	\$1,808,264.50
WHITE	\$125.00	\$5,145.00	\$2,184.50	\$4,742.00	\$24,385.00	\$1,194,026.00	\$60,144.00	\$36,075.00	\$50,448.00	\$1,377,274.50
WOODRUFF	\$15.00	\$3,241.50	\$341.00	\$462.00	\$1,228.00	\$107,638.00	\$6,228.00	\$3,292.00	\$6,034.00	\$128,479.50
YELL	\$20.00	\$676.50	\$97.00	\$808.00	\$4,723.00	\$197,100.00	\$13,989.00	\$6,939.00	\$12,090.00	\$236,442.50

GRAND TOTALS	*Arkansas 50/50	*Cash 3	*Cash 4	*Decades of Dollars	*Fast Play	*Instant	*Mega Millions	*Natural State Jackpot	*Powerball	*Totals
	\$8,020.00	\$553,412.50	\$316,516.00	\$193,178.00	\$1,006,408.00	\$33,828,816.00	\$2,599,947.00	\$1,251,446.00	\$2,121,382.00	\$41,879,125.50

*Estimates

Arkansas Lottery Commission Total Number of Active Retailers March 2014

There were 1,887 active retailers as of March 31, 2014.

Arkansas Lottery Commisssion Statement of Net Position March 31, 2014

ASSETS

Current assets:		
Cash and Cash Equivalents	\$	3,036,544.34
Restricted Assets:	·	, ,
Cash and cash equivalents		12,740,455.41
Accounts receivable		12,432,148.56
Prepaid items		50,536.17
•		,
Total current assets		28,259,684.48
Noncurrent assets:		
Restricted assets:		
Cash and cash equivalents		14,013,105.24
Deposits with Multi-State Lottery Association		1,922,260.47
Capital assets:		000 400 00
Equipment		623,493.96
Leasehold Improvements Less accumulated depreciation		498,416.68 (806,556.71)
Total noncurrent assets		16,250,719.64
Total Honourion assets		10,230,7 13.04
Total assets	\$	44,510,404.12
LIABILITIES		
Current liabilities:		
Accounts payable	\$	1,494,246.24
Prizes payable		16,704,892.08
Accrued and other liabilities		990,111.30
Due to other funds of the State		647,610.74
Payable to ADHE		1,248,158.55
Compensated absences		255,019.92
Unearned revenue Total current liabilities		352,267.02
Total current liabilities		21,692,305.85
Long-Term liabilities:		
Net OPEB obligation		1,023,635.88
Total long-term liabilities		1,023,635.88
Total liabilities		22,715,941.73
NET POSITION Net position:		
Invested in capital assets		315,353.93
Restricted for:		313,333.93
Scholarship shortfall fund		20,000,000.00
Retailer fidelity fund		89,179.75
Deposits with Multi-State Lottery Assn.		1,922,260.47
Unclaimed prize reserve		5,416,222.35
Unrestricted		(5,948,554.11)
Total control William		04 704 400 00
Total net position	_	21,794,462.39
Total liabilities & net position	\$	44,510,404.12

Arkansas Lottery Commission Statement of Revenues, Expenses, and Changes in Net Position For the Nine Months Ended March 31, 2014

	Current month	Year to date
Operating revenues: Instant ticket sales Online ticket sales Retailer application, fidelity and service fees	\$ 33,133,930.00 8,072,226.00 49,984.24	\$ 240,468,892.00 69,839,311.50 424,000.15
Other revenue	2,175.28	8,439.17
Total operating revenues	41,258,315.52	310,740,642.82
Operating expenses:		
Instant game prizes	23,516,316.63	170,831,303.93
Online game prizes	4,024,418.26	36,577,825.43
Retailer commissions	2,339,636.11	17,378,512.16
Gaming contract costs	2,101,902.82	15,428,943.93
Compensation and benefits	408,925.25	4,064,451.56
Marketing, advertising and promotions	410,949.31	3,255,615.72
General and administrative expenses	110,780.50	1,040,391.32
Services provided by ADHE	68,333.00	614,997.00
Services provided by Legislative Audit Agency	0.00	139,080.00
Legal and professional services	0.00	2,257.42
Depreciation	16,793.71	139,846.71
Total operating expenses	32,998,055.59	249,473,225.18
Operating income	8,260,259.93	61,267,417.64
Nonoperating revenue (expense):		
Interest income	11,795.39	195,911.72
Other Non Operating Income	213,546.98	461,046.98
Income before transfers	8,485,602.30	61,924,376.34
Transfers to / from:		
Trust Account for ADHE	(7,324,233.06)	(55,540,945.01)
Shortfall Account to Trust Account for ADHE	6,076,074.51	-
Arkansas Department of Human Services		(200,000.00)
Change in net position	\$ 7,237,443.75	6,183,431.33
Total net position - beginning		15,611,031.06
Total net position - ending		\$ 21,794,462.39

Arkansas Lottery Commission Statement of Revenues, Expenses, and Changes in Net Position For the Nine Months Ended March 31, 2014

On anating Planary	CM Actual	%	CM Budget	%	CM Variance	YTD Actual	%	YTD Budget	%	YTD Variance
Operating Revenues Instant Games	\$ 33,133,930.00	80.31	\$ 35,719,696.00	82.56	\$ (2,585,766.00)	\$ 240,468,892.00	77 30	\$ 279,793,822.00	81.15	\$ (39,324,930.00)
OnLine Games	8,072,226.00	19.57	7,500,592.00	17.34	571.634.00	69,839,311.50	22.48	64,596,643.00	18.73	5,242,668.50
Retailer application, fidelity	49,984.24	0.12	44,167.00	0.10	5,817.24	424,000.15	0.14	397,500.00	0.12	26,500.15
Other Revenue	2,175.28	0.01	833.00	0.00	1,342.28	8,439.17	0.00	7,500.00	0.00	939.17
Carlot Movemen	2,110.20	0.01		0.00	1,012.20		_ 0.00	7,000.00	0.00_	000.11
Total Operating Revenues	41,258,315.52	100.00	43,265,288.00	100.00	(2,006,972.48)	310,740,642.82	100.00	344,795,465.00	100.00	(34,054,822.18)
Operating Expenses										
Instant Game Prizes	23,516,316.63	57.00	25,318,410.51	58.52	(1,802,093.88)	170,831,303.93	54.98	197,167,768.49	57.18	(26,336,464.56)
On-Line Game Prizes	4,024,418.26	9.75	3,838,137.49	8.87	186,280.77	36,577,825.43	11.77	32,755,065.58	9.50	3,822,759.85
Retailer Commissions	2,339,636.11	5.67	2,446,505.00	5.65	(106,868.89)	17,378,512.16	5.59	19,484,467.00	5.65	(2,105,954.84)
Gaming Contract Costs	2,101,902.82	5.09	2,227,057.00	5.15	(125,154.18)	15,428,943.93	4.97	17,745,766.00	5.15	(2,316,822.07)
Staff Compensation & Benefits	408,925.25	0.99	512,070.00	1.18	(103,144.75)	4,064,451.56	1.31	4,768,202.00	1.38	(703,750.44)
Marketing, Advertising & Promo	410,949.31	1.00	375,000.00	0.87	35,949.31	3,255,615.72	1.05	3,375,000.00	0.98	(119,384.28)
General and administrative ex	110,780.50	0.27	114,166.00	0.26	(3,385.50)	1,040,391.32	0.33	1,027,499.00	0.30	12,892.32
Services Provided by Other Age	68,333.00	0.17	129,167.00	0.30	(60,834.00)	754,077.00	0.24	1,162,500.00	0.34	(408,423.00)
Legal and Professional Service	-	-	2,084.00	0.00	(2,084.00)	2,257.42	0.00	18,750.00	0.01	(16,492.58)
Capital asset depreciation	16,793.71	0.04	15,417.00	0.04	1,376.71	139,846.71	0.05	138,750.00	0.04	1,096.71
Total Operating Expenses	32,998,055.59	79.98	34,978,014.00	80.85	(1,979,958.41)	249,473,225.18	80.28	277,643,768.07	80.52	(28,170,542.89)
Operating Income	8,260,259.93	20.02	8,287,274.00	19.15	(27,014.07)	61,267,417.64	19.72	67,151,696.93	19.48	(5,884,279.29)
Interest Income	11,795.39	0.03	20,000.00	0.05	(-, ,	195,911.72	0.06	180,000.00	0.05	15,911.72
Non-Operating Revenue (Expen	213,546.98				213,546.98	461,046.98			-	461,046.98
Income before transfers	\$ 8,485,602.30	20.57	\$ 8,307,274.00	19.20	\$ 178,328.30	\$ 61,924,376.34	19.93	\$ 67,331,696.93	19.53	\$ (5,407,320.59)

Arkansas Scholarship Commission Net Proceeds Transfer to Ed Trust Computation Modified Cash Basis For the Nine Months Ended March 31, 2014

		Year to date	
Operating revenues:			
Instant ticket SETTLEMENTS	\$	240,166,787.00	
Online ticket sales		69,839,311.50	
Retailer application, fidelity and service fees		424,000.15	
Other revenue		8,439.17	
Total operating revenues	_	310,438,537.82	
Operating expenses:			
Instant game prizes SETTLEMENTS		172,172,192.00	
Online game prizes		36,577,825.43	
Retailer commissions		17,378,512.16	
Gaming contract costs		15,428,943.93	
Compensation and benefits		4,064,451.56	
Marketing, advertising and promotions		3,255,615.72	
General and administrative expenses		1,040,391.32	
Services provided by ADHE		614,997.00	
Services provided by Legislative Audit Agency		139,080.00	
Legal and professional services		2,257.42	
Current year Capital Asset cost		96,829.08	
Total operating expenses		250,771,095.62	
Change in net proceeds from operations		59,667,442.20	
Nonoperating revenue (expense):			
Interest Income		195,911.72	
Other Non Operating Income		461,046.98	
EDUCATION TRUST FUNDING-Current Year		(48,216,711.95)	
Less Act 1180 Unclaimed Prizes		(4,416,222.35)	
Less Transfer to ADHS		(200,000.00)	and the defend
Less Current year Fidelity Fund fees		, , ,	restricted fund
Less Current year MUSL Reserves additions		(148,640.48)	see 23-115-103(17) and (19)(A)&(E

NET PROCEEDS EARNED-Current Month

7,324,233.06

	_ ,		
	Transfer	Interest	Total
Totals	\$ 413,466.98	\$ 834,691.57	\$ 1,248,158.55
ADHE Refund for excess funding 8/17/13	\$ 2,138,092.38		\$ 2,138,092.38
July 2013 funding - 8/15/13	\$ 4,874,325.72	\$ 17,045.97	\$ 4,891,371.69
August transfer to ADHE 8/29/13	\$ (45,000,000.00)		\$ (45,000,000.00)
August 2013 funding - 9/15/13	\$ 6,383,238.35	\$ 18,590.75	\$ 6,401,829.10
August transfer to ADHE 9/13/13	\$ (5,000,000.00)		\$ (5,000,000.00)
June 2013 Audit Adjustments funding - 10/15/13	\$ 344,712.16		\$ 344,712.16
September 2013 funding - 10/15/13	\$ 6,022,883.01	883.09	\$ 6,023,766.10
October 2013 funding - 11/15/13	\$ 6,771,052.05	2,884.73	\$ 6,773,936.78
November 2013 funding - 12/15/13	\$ 6,762,989.54	5,363.18	\$ 6,768,352.72
December 2013 funding - 1/15/14	\$ 5,822,163.54	\$ 9,055.12	\$ 5,831,218.66
January 2014 funding -2/15/14	\$ 5,604,272.88	\$ 12,008.52	\$ 5,616,281.40
February transfer to ADHE 2/3/14	\$ (27,000,000.00)		\$ (27,000,000.00)
February transfer to ADHE 2/12/14	\$ (6,000,000.00)		\$ (6,000,000.00)
Transfer from Shortfall Reserve 2/24/14	\$ 12,000,000.00		\$ 12,000,000.00
February transfer to ADHE 2/25/14	\$ (12,000,000.00)		\$ (12,000,000.00)
February 2014 funding - 3/15/14	\$ 5,908,720.60	\$ 1,234.90	\$ 5,909,955.50
February transfer to Shortfall Reserve 3/15/13	\$ (5,923,925.49)		\$ (5,923,925.49)
March 2014 funding - 4/15/14	\$ 7,324,141.28	\$ 91.78	\$ 7,324,233.06
March transfer to Shortfall Reserve 3/15/13	\$ (6,076,074.51)		\$ (6,076,074.51)

Arkansas Lottery Commission Unclaimed Prizes March 31, 2014

			Year
		Monthly	to Date
1.	Unclaimed lottery prize money:	\$ 642,143.62	\$4,416,222.35
2.	Expenditures from unclaimed lottery prize money:	0.00	0.00
3.	Reserved for future prizes, promotions or reserves:	\$ 642,143.62	\$4,416,222.35
	Deposits to net lottery proceeds from unclaimed		
	Lottery prize money:	0.00	0.00

ARKANSAS LOTTERY COMMISSION MINORITY- AND FEMALE-OWNED DIVERSITY COMPLIANCE REPORT March 1 through March 31, 2014

Vendors	Goods or Services	Diversity Classification	March 2014	FY 2014 Total
Byrd Enterprises, Inc.	Lighting & Service Co.	Minority-owned		\$379.50
Goddess Products	Office Furniture/Supplies	Minority-owned	\$303.92	\$2,817.92
Government Supply Services, inc.	Office Products	Minority-owned	\$250.65	\$1,137.13
Northeast Arkansas Cleaning Service	Janitorial Services	Female-owned	\$615.85	\$4,883.20
Party Prints, Inc.	Advertising/Public Relations	Minority/Female-owned	\$9,401.25	\$16,182.50
Ride N Shine Detail	Auto Servicing	Minority-owned		\$49.64
SHI International Corporation	Computer Software	Female-owned		\$17,606.08
Sign Express dba Archway Graphics	Advertising/Public Relations	Female-owned	\$6,540.00	\$6,540.00
Trivia Marketing	Advertising/Public Relations	Female-owned		\$450.45
		Totals	\$17,111.67	\$50,046.42

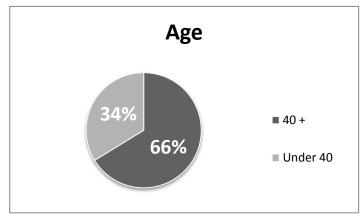
INTRALOT MINORITY- AND FEMALE-OWNED DIVERSITY COMPLIANCE REPORT March 1 through March 31, 2014

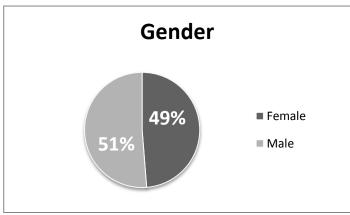
Vendors	Goods or Services	Diversity Classification	March 2014	FY 2014 Total
Goddess Products	Office Furniture/Supplies	Minority-owned		\$1,492.56
J Kelly Referrals and Information Services	Call Center/Information Services	Minority-owned	\$10,412.70	\$95,207.46
		Totals	\$10 412 70	\$96,700,02

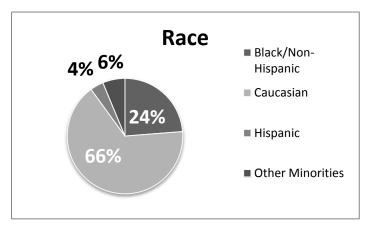
SCIENTIFIC GAMES MINORITY- AND FEMALE-OWNED DIVERSITY COMPLIANCE REPORT March 1 through March 31, 2014

Vendors	Goods or Services	Diversity Classification	March 2014	FY 2014 Total
Central Copiers	Office Equipment	Female-owned		\$716.40
Expedited Transportation Service	Transportation Services	Female-owned	\$1,312.92	\$109,636.97
Laser Express, Inc.	Computer Printer Supply	Minority-owned		\$712.50
Mr. Klean Carpet and Janitorial Service	Janitorial Services	Minority-owned		\$2,516.40
Premier Staffing	Staffing Services	Female-owned	\$2,663.00	\$4,283.60
		Totals	\$3,975.92	\$117,865.87

Arkansas Lottery Commission Demographics – March 2014







Total Number of Employees as of March 31, 2014: 80

Gender:	Race:	
Females – 39	Black/Non-Hispanic – 19	Hispanic – 3
Males – 41	Female – 13	Female - 2
	Male - 6	Male - 1
Age:		
Under 40 – 27	Caucasian – 53	Other – 5
40 + - 53	Female - 22	Female - 2
	Male - 31	Male - 3

Arkansas Lottery Commission – Internal Audit Arkansas Lottery Commission Legislative Oversight Committee Monthly Report April 11, 2014

On March 19, 2014, the Arkansas Lottery Commission Internal Auditor (Internal Audit) presented results of the Points for Prizes and Play It Again Audit to members of the Arkansas Lottery Commission (ALC).

The audit centered on controls, procedures, and processes relative to the ALC's Points for Prizes and Play It Again programs (administered through the player loyalty website know as "The Club"). Fieldwork included review of documentation and information generated throughout fiscal years 2013 and 2014.

The following observation was reported to members of the ALC:

 No current SOC 2 or equivalent audit of MDI, a subsidiary of Scientific Games International (SGI) under contract with the ALC, focusing on activities and operations undertaken to administer portions of the ALC's player loyalty programs.

ALC Management has requested that MDI undergo a SOC 2 audit, and MDI / SGI has agreed that such an audit will be conducted. A SOC 2 audit engagement of MDI's operations, focusing on the AICPA Trust Services Security Principle is currently underway. MDI / SGI has agreed to such audit at their cost; there is no known contract requirement for such an audit. Internal Audit recommended that ALC Management actively pursue and encourage current audit efforts, that such future audits also address the Availability, Processing Integrity, and Privacy Trust Services Principles, and that this audit requirement be incorporated into any future extension or replacement of ALC contracts for player loyalty program services. ALC Management has responded stating that the current SOC 2 audit underway will cover the period through June 30, 2014 and that audit results should be made available to the ALC at some point thereafter in 2014. Further, ALC Management agreed with Internal Audit's recommendation that the ALC should make this audit a requirement in either the extension or replacement of the vendor contract that governs the player loyalty programs that are set to expire in August of 2016, and that such audit requirements incorporated into the applicable vendor contract should specifically state which AICPA Trust Service Principles need to be covered.

Additional follow-up procedures are necessary for Internal Audit to consider the observation cleared. The Arkansas Lottery Commission Legislative Oversight Committee will be kept apprised of the results of follow-up procedures, once they are completed.

No additional items have been reported to the Arkansas Lottery Commission since the previous report submitted to the Arkansas Lottery Commission Legislative Oversight Committee on March 10, 2014.

Arkansas Lottery Commission Instant & Fast Play Games March 2014

Sales for the following instant games began March 4, 2014. No ending dates have been determined for these games.

- \$1 **10X The Cash**
- \$2 **20X The Cash**
- \$5 **50X The Cash**
- \$10 **100X The Cash**

Sales for the following Fast Play games began March 3, 2014. No ending dates have been determined for these games.

- \$1 Jumbo Bucks
- \$2 Smokin' Hot Dice